WATTELH

HTL7G06S011P 11W, 1.8 - 600 MHz LDMOS Amplifier

Product datasheet

Description

The HTL7G06S011P is an unmatched discrete LDMOS Power Amplifier with 11W saturated output power covering frequency range for VHF/UHF applications.

Features


- Operating Frequency Range: VHF/UHF
- Operating Drain Voltage: +7.2V
- Saturation Output Power: 11W
- Enhanced robustness design without device degradation
- Internally integrated enhanced ESD design, using an internal monolithic Zener diode from Gate to Source

Freq (MHz)	Vdd (V)	Pin (W)	Pout (W)	Eff (%)
136 - 174	7.2	0.4	11	60
400 - 470	7.2	0.4	11	60

Test conditions unless otherwise noted: 25 °C, $V_{DD} = +7.2Vdc$, $I_{DQ} = 300mA$, CW Signal

Applications

- VHF Band handheld Walkie-talkie
- UHF Band handheld Walkie-talkie
- 1.8-600 MHz other application Drivers or Final stage Amplifiers



Pin Connections

Ordering Information

Part Number	Description
HTL7G06S011P	Reel Package
HTL7G06S011P EVB	136 - 174 MHz EVB
HTL7G06S011P EVB1	400 - 470 MHz EVB



Product datasheet

Absolute Maximum Ratings

Parameter	Range/Value	Unit
Drain voltage (VDSS)	-0.5 to +25	V
Gate voltage (V _{GS})	-5 to +10	V
Operation voltage (VDD)	+9.0	V
Storage Temperature (Tstg)	-55 to +150	°C
Junction Temperature (TJ)	-40 to +150	°C
Thermal Resistance Junction to Case (Rтн)	2.8	°C /W

Electrical Specification

DC Characteristics

Parameter	Conditions	Min	Тур	Max	Unit
Breakdown Voltage V(BR)DSS	Vgs=0V, Ids=500uA	25	-	-	V
Gate-Source Threshold Voltage V _{GS(th)}	Vds=Vgs, Ids=8uA	1.2	1.5	1.8	V
Drain Leakage Current Ibss	Vgs=0V, Vds=17V	-	-	10	uA
Gate Leakage Current Igss	Vgs=10V, Vds=0V	-	-	1	uA

Load Mismatch Test

Condition	Test Result
VSWR=65:1, at all Phase Angles, V_{DD} = +8.4Vdc, I_{DQ} = 300mA,	No Device
CW signal 40.5 dBm @156MHz test on WATECH Application Board	Degradation

RF Characteristics (CW)

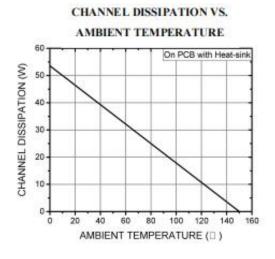
Freq (MHz)	Vdd (V)@Idq (mA)	Pin (W)	Pout (W)	Eff (%)		
156	7.2@300	0.4	11	60		
Test conditions unless otherwise noted: 25 °C test on WATECH Application Board						
Freq (MHz)	Vdd (V)@ldq (mA)	Pin (W)	Pout (W)	Eff (%)		
435	7.2@300	0.4	10	60		

Test conditions unless otherwise noted: 25 °C test on WATECH Application Board

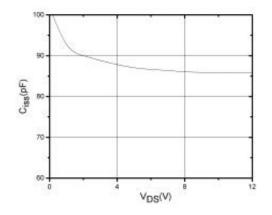


Product datasheet

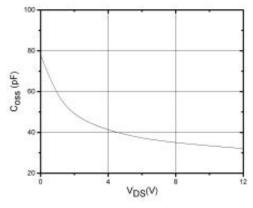
DC Performance



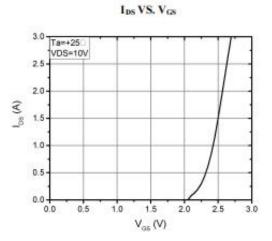




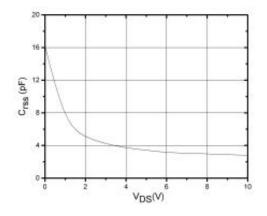




Test conditions unless otherwise noted: 25 °C





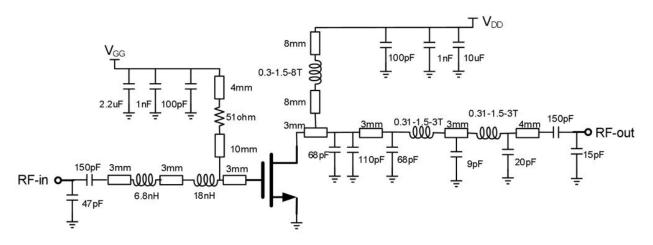


Product datasheet

HTL7G06S011P 13

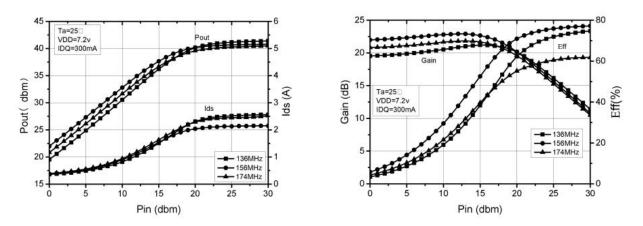
WATECH

136 - 174 MHz Reference Design, 7.2V@300mA



EVB Layout

Performance Plots 136 - 174 MHz Reference Design, 7.2V@300mA



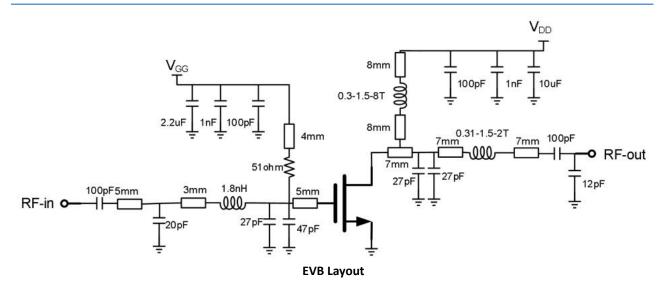
Test conditions unless otherwise noted: 25 °C, VDD = +7.2Vdc, IDQ=300mA, CW test on WATECH Application Board

Product datasheet

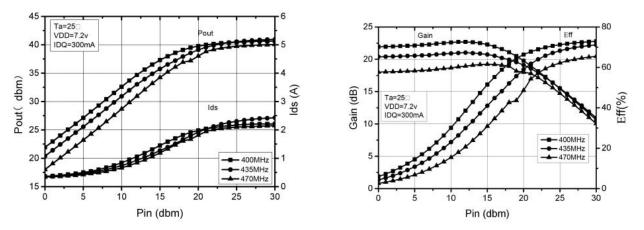
HTL7G06S011P

WITELH

400 - 470 MHz Reference Design, 7.2V@300mA



Performance Plots 400 - 470 MHz Reference Design, 7.2V@300mA



Test conditions unless otherwise noted: 25 °C, VDD = +7.2Vdc, IDQ=300mA, CW test on WATECH Application Board



Product datasheet


Package Marking and Dimensions



- Line1 (fixed): Device name in W/O
- Line2 (unfixed): Take the last 8 digits of Marking Lot No in W/O (Sample: E596-20140001, just take "20140001")
- Line3 (unfixed): Date Code + JY This Marking SPEC only stipulates the content of Marking. For marking requirements such as font and size, please refer to the latest version of "Watech Product Printing Specification"

Marking

Product datasheet



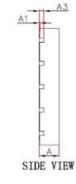
0.400

BOTTOM VIEW

N5

9

N1



Symbol	Dimesions in Milimeters		Dimesions	in Inches
Symbol	Min.	Max.	Min	Max.
A	0.700	0.800	0.027	0.032
Al	0.000	0.050	0.000	0.002
A3	0.203	BREF.	0.008	REF.
D	4.900	5.100	0.193	0.201
E	4,900	5.100	0.193	0.201
DI	1.800	2.000	0.071	0.079
E1	4.500	4.700	0.177	0,185
k	0.70	REF.	0.028	REF.
b	0.200	0.300	0.008	0.012
b1	0.18	0.180REF.		BREF.
c	1.000	BSC.	0.035	BSC.
L	0.750	0.950	0.030	0.037

N6

Package Dimensions

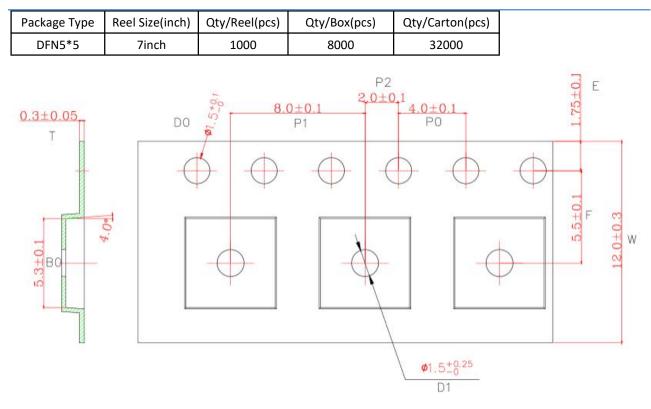
WATECH

WATECH

HTL7G06S011P 11W, 1.8 - 600 MHz LDMOS Amplifier

Product datasheet

Tape and Reel Information



Tape & Reel Packaging Descriptions

Handling Precautions

Parameter	Rating	Standard	
ESD – Human Body Model (HBM)	Class 1B	JESD22-A114	
ESD – Human Body Model (MM)	Class A	EIA/JESD22-A115	FOR HANDLING ELECTROSTATIC SENSITIVE DEVICES
ESD – Charged Device Model (CDM)	Class III	JESD22-C101	

RoHS Compliance

This product is compliant with the 2011/65/EU RoHS directive (Restrictions on the Use of Certain Hazardous Substances in Electrical and Electronic Equipment), as amended by Directive 2015/863/EU.



Product datasheet

Datasheet Status

Document status	Product status	Definition
Objective Datasheet	Design simulation	Product objective specification
Preliminary Datasheet	Customer sample	Engineering samples and first test results
Product Datasheet	Mass production	Final product specification

Abbreviations

Acronym	Definition	
LDMOS	Laterally-Diffused Metal-Oxide Semiconductor	
CW	Continuous Waveform	

Revision history

Document ID	Datasheet Status	Release Date	Revision Version
Rev 1.7	Product	March 2023	New format based on English version datasheet
Rev 1.8	Product	March 2024	Version released after re review



Product datasheet

For the latest specifications, additional product information, worldwide sales and distribution locations and information about WATECH:

- Web: <u>www.watechelectronics.com</u>
- Email: <u>MKT@huatai-elec.com</u>

For technical questions and application information:

• Email: <u>MKT@huatai-elec.com</u>

Important Notice

Information in this document is believed to be accurate and reliable. However, WATECH does not give any representations or warranties, expressed or implied, as to the accuracy or completeness of such information and shall have no liability for the consequences of use of such information.

"Typical" parameters are the average values expected by WATECH in large quantities and are provided for information purposes only. All information and specifications contained herein are subject to change without notice and customers should obtain and verify the latest relevant information before placing orders for WATECH products.

The information contained herein or any use of such information does not grant, explicitly or implicitly, to any party any patent rights, licenses, or any other intellectual property rights, whether with regard to such information itself or anything described by such information.

Applications that are described herein for any of these products are for illustrative purposes only. WATECH makes no representation or warranty that such applications will be suitable for the specified use without further testing or modification. Customers are responsible for the design and operation of their applications and products using WATECH products, and WATECH accepts no liability for any assistance with applications or customer product design. It is customer's sole responsibility to determine whether the WATECH product is suitable and fit for the customer's applications and products planned, as well as for the planned application and use of customer's third-party customer(s). Customers should provide appropriate design and operating safeguards to minimize the risks associated with their applications and products.

WATECH products are not designed, authorized or warranted to be suitable for use in life support, life-critical or safety- critical systems or equipment, nor in applications where failure or malfunction of a WATECH product can reasonably be expected to result in personal injury, death or severe property or environmental damage. This document as well as the item(s) described herein may be subject to export control regulations. Export might require a prior authorization from competent authorities.